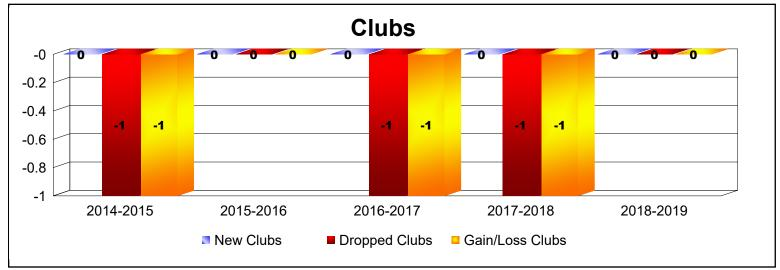
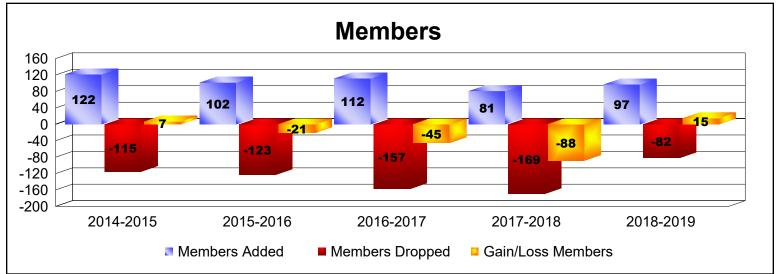
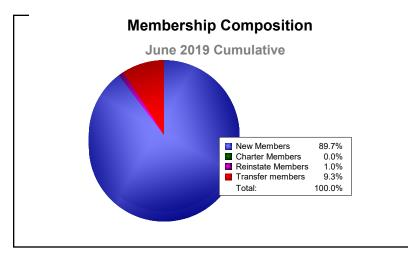
District A 9

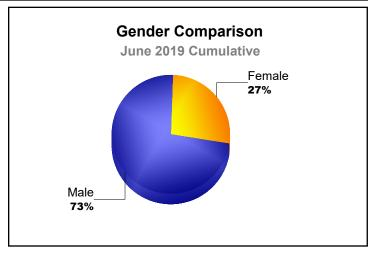
As of June 2019 Cumulative

Year	New Clubs	Dropped Clubs	Gain/ Loss Clubs	New Members	Charter Members	Reinstate Members	Transfer Members	Total Member Added	Total Members Dropped	Gain/ Loss Members
2014-2015	0	-1	-1	100	5	9	8	122	-115	7
2015-2016	0	0	0	87	2	8	5	102	-123	-21
2016-2017	0	-1	-1	97	0	6	9	112	-157	-45
2017-2018	0	-1	-1	69	0	7	5	81	-169	-88
2018-2019	0	0	0	87	0	1	9	97	-82	15
Average	0	-1	-1	88	1	6	7	103	-129	-26









MBR0065 Page 1 of 1 10/23/2019 1:29:18PM